

Assessment of Mycorrhizal Fungi Efficiency on Acacia's Growth Performance under Water Stress

Kamal Hassan Suliman¹, Fahad Nasser Al-Barakah², Abdulaziz Muhmmad Assaeed², Elgodah H. Ahmed¹, Seif Aldin Dawina Abdallah Fragallah¹, Elshiekh A.Ibrahim¹, Ahmed M. El Naim^{1,*}

¹Faculty of Natural Resources and Environmental Studies, University of Kordofan. P.O Box 160, El Obied, Sudan ²College of Food and Agriculture Sciences, King Saud University, P.O. Box; 2640, Riyadh, Saudi Arabia *Corresponding author: naim17amn@yahoo.com

Received February 07, 2023; Revised March 14, 2023; Accepted March 26, 2023

Abstract To assess mycorrhizal fungi efficiency on Acacia growth performance under water shortage condition, three leguminous plant species (Acacia tortilis, Acacia ehrenbergiana and Acacia gerrardii) were selected under greenhouse conditions in washed soil. The mycorrhizal fungal colonization was used to enhance plants growth under water deficit. Three watering levels; 85%, 75%, 50% and 25% of Field Capacity (FC) in the presence of Mycorrhizal and non-Mycorrhizal applied on grown trees for 5 months. This treatment impact on the plants was assessed by comparing plants heights, number of leaves shoot, root fresh, dry weight and Relative Growth Rate (RGR), and by measuring mycorrhizal colonization percentage and intensities. The results indicated that Arbuscular Mycorrhizal Fungi (AMF) significantly increased colonization percentage irrespective of acacia species. The maximum of root colonization percentage obtained at 75 % FC. Greater mycelium infection was observed at A. tortilis, A. gerrardii and A. ehrenbergiana (88.1%, 87.4%, and 86.4% respectively) at FC 75%, while the mycelium infection decreased at FC 25% at all species. The maximum vesicles were found with A. ehrenbergiana, A. gerrardii and A. tortilis (85.3%, 73.2%, and 53.5% respectively) at 75% FC, while the highest infection of Arbuscular (33.6%) was recorded with A. ehrenbergiana under 75% FC. Colonization intensity % significantly affect A. gerrardii registered highest mycelium intensity (66.3%) amended with 75% FC. The greater vesicles infection (62.6%) recorded with A. ehrenbergiana at the same FC, while maximum Arbuscular density (35.7%) with A. ehrenbergiana under 75% FC. Irrespective of Acacia species mycorrhizal fungi significantly enhanced the trees growth (plant height, leaves, shoot and root fresh weight, shoot dry weight and RGR) at 75% FC.

Keywords: water stress, acacia, mycorrhizal, growth, inoculum

Cite This Article: Kamal Hassan Suliman, Fahad Nasser Al-Barakah, Abdulaziz Muhmmad Assaeed, Elgodah H. Ahmed, Seif Aldin Dawina Abdallah Fragallah, Elshiekh A. Ibrahim, and Ahmed M. El Naim, "Assessment of Mycorrhizal Fungi Efficiency on Acacia's Growth Performance under Water Stress." *World Journal of Agricultural Research*, vol. 11, no. 1 (2023): 30-38. doi: 10.12691/wjar-11-1-5.

1. Introduction

Lack of vegetation cover, land degradation and reduced of agricultural production and forests require alternatives to enhance sustainability of natural resources under recent challenges [1]. Among the several nutrients influencing plants development during growth establishment, the effects of water availability on plants growth and how these compromise plant performance prevail studied by [2,3]. Soil types contributes positive or negative for water movement and water deficit [4]. Water stress, this can be limiting medium of plant growth and penetration. Friable soil faster percolation can also cause, in salts concentrate in the soil [5]. Water shortage is basically caused by periods of droughts, where evaporation rate greater than rainfall precipitations, thus leading to the depletion of soil water content. The plant needs water to survive and develop. It is absorbs mineral elements in to the roots from the soil [6].

Most physiological processes need and regulating by water content; seeds, stems, leaves, vegetable growth, and fruit, as well as biological processes and chemical reactions [7,8,9]. Water stress during early growth lead to increase plant death rate and diseases [10].

Microhizal fungi, meaning fungus – root infection microbe, is beneficial form of symbiosis association between specialized fungi and plant roots [11]. Root System Enhancement, Improved Nutrient Efficiency, and Increased Water Absorption and Utilization [12]. Its application maintained plants to alleviate drought in many ways and situations [13]. Fungi mitigate drought stress directly by increasing the absorption surface and indirectly by increasing the biosynthesis of metabolic products that act as a response to water stress [14]. AMF important type of mycorrhizal fungi support host plant to take more water from the soil under drought period conditions [12]. Its alleviate water stress by increasing the water absorption, nutrients uptake, stimulating proline synthesis, sugar formation and leading to growth promotion. AMF support plants to avoiding drought, by improving the relative water content and leaf water potential in plants [15].

The mycorrhizal fungal colonization presence does not meaning the enhancement of plants development under water stress. When root density reaches a certain point, any more absorption surface increase does not increase overall absorption, because the root–fungus interface is just insignificantly different from the roots [10]. Under water shortage, essential nutrients to accommodate like phosphorus and nitrogen is negatively affected and impedes [16,36]. Ppresence of mycorrhizae under water stress was proved significantly increased both nitrogen and phosphorus absorption [17].

Acacia's species are legumes, supply soil with nitrogen, which is one of the limiting nutrients for plant growth in arid and semi –arid areas in Sudan and Saudi Arabia [18] species provide gum, wood, forage and a good habitat of honey bees. The genus Acacia is currently gaining popularity due to its drought resistance, ability to enrich soil through nitrogen fixation and usage as fodder as well as shade and live fencing.

In this study, three pioneering plant species were selected: *Acacia tortilis*, *Acacia ehrenbergina* and *Acacia gerrardii*, to assist mycorrhizal fungi efficiency on plant growth in poor soil under water shortage.

2. Material and Methods

2.1. Collection of Trees Seeds and Germination Test

Seeds of Acacia tortilis, Acacia ehrenbergiana and Acacia gerrardii were brought form Plant Production Department, Faculty of Foods and Agriculture sciences, King Saud University. The germination test of all species indicated that 80 - 90 % of seeds are viable. Seeds of Acacia species were boiled in water as a pre-treatment to overcome the hard coat and allow water imbibitions.

2.2. AMF Inoculum Preparation and Irrigation Levels

The mycorrhizal inoculum was produced using Sesbania, Onion, Maize and Sorghum with AMF were separated from the plants and produced root fragments approx. 1 cm. Sheared root inoculum carefully cleaned for the soil, stones and residues using distilled water and root surfaces were sterilized by ethanol alcohol. Roots fragments containing root inter-radical vesicles, arbsucules and mycelia. Roots were scattered and sprinkled on a flat vase and air dried at room temperature for 72 h. 5 g from roots fragments per 5 kg of sterilized soil 50% soil/50% sand (v/v). Root fragments were placed in the root zones of the growth at the green house under varying temperature between $21-37^{\circ}$ C. Pots were watered when depletion of soil water in pots reached 85%, 75%, 50% and 25% of field capacity

2.3. Growth Measurements

Treatments started after one month from sowing date. Plant heights and leaves per plant were taken every month till 5 months from treatment. In the final of experiment dry biomass (root / shoot) dry weight ratio (R/S) and (RGR). RGR of plant height estimated according to Hunt and Cornelissen, [34] formula as follows: RGR (H) = (LnH2 - LnH1)/t2 - t1, using Ln is natural logarithm, H1 and H2 as plant height (cm), and t2 - t1 as a time periods (month) on the last and first sampling date respectively.

After 5 months, the whole plants were removed carefully (with root system) and placed in paperback after gentle removal of soil from the root system to avoid detachment of finer roots. Directly transported to the laboratory for the following measurements per plant: shoots and roots fresh and dry weights and mycorrhizal colonization status.

2.4. Experimental Design

A greenhouse experiment was conducted as factorial experiment in Complete Randomized Design (CRD) with three replicates. Four seeds for each *Acacia tortilis*, *Acacia ehrenbergiana* and *Acacia gerrardii* were placed in 25×25 cm pots filled with 5 Kg sterilized sand soil. Watered under 85%, 75%, 50% and 25% of field capacity. Three species of *Acacia tortilis*, *Acacia ehrenbergiana* and *Acacia gerrardii* were randomly distributed and assigned for water stress treatment and inoculated with AMF inoculums and uninoculated.

2.5. Statistical Analysis

Data of this study were analyzed as factorial experiment in Complete Randomized Design (CRD) using Statistix 8 programme. Means were separated by using Least Significant Differences (LSD) and Tukey's test at $(p \le 0.05)$.

3. Results and Discussion

3.1. AMF Root Colonization Percentage

Figure 1 and plate 1 show the mean values of the mycorrhizal colonization ratios in the trees growing under different water regime levels. The percentage infection in the roots of different species with the mycorrhizal fungi varied significantly (P \leq 0.05), wide and independent variation was recorded irrespective of acacia species. Maximum mycelium infection was showed at A. tortilis, A. gerrardii and A. ehrenbergiana (88.1%, 87.4%, and 86.4%) at FC 75% respectively. While the mycelium infection decreased at FC 25% at all species. Vesicles structure percent not so far from mycelium. The greater vesicles were found with A. ehrenbergiana, A. gerrardii and A. tortilis (85.3%, 73.2%, and 53.5%) at 75% FC respectively. In the case of total infection with Arbuscular, the highest percentage of infection was recorded with A. ehrenbergiana under 75%FC (33.6%) and the lowest infection was found with A. tortilis 50% FC.

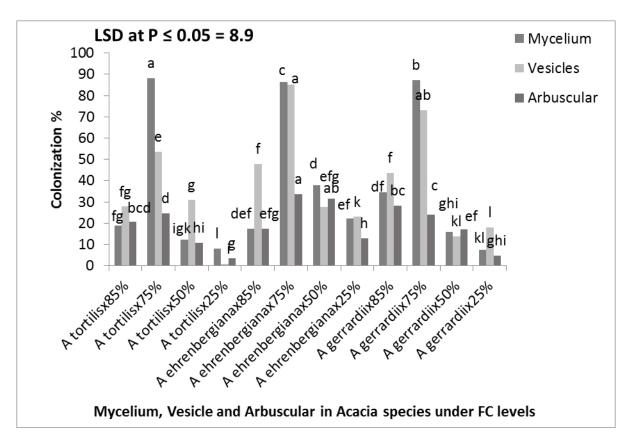


Figure 1. Interactions among species, inoculums and Field Capasity on roots colonization %

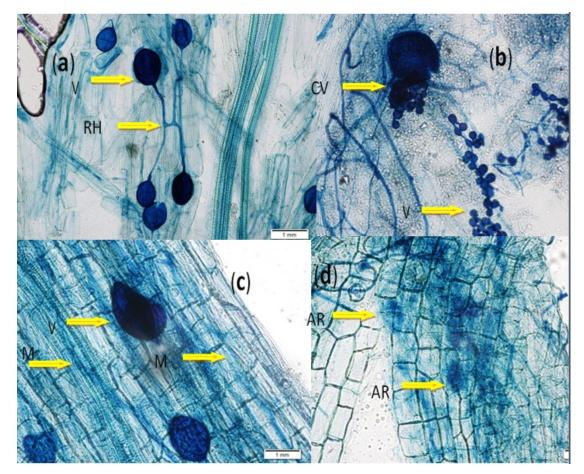


Plate 1. Photomicrographs of structural colonization of AMF in the roots (a, b & c) vesicles (V); runnning hyphae (RH) (b) crushed vesicles (CV); (c) mycelium (M) (d) Arbuscular (AR)

Species	FC	Mycelium Means Vesicles Means			Abuscular Means					
A. tortilis		Мр	Mm	Ma	Vp	Vm	Va	Ар	Am	Aa
	85%	7.1	7.1	7.1	14.3	14.5	7.1	7.9	10.4	8.3
	75%	1.9	21.5	43.5*	8.3	28.7	43.8*	15.6	18.8	21.5
	50%	4.7	8.4	8.6	18.7	17.1	19.9	0.9	6	8.8
	25%	0.9	6.4	14.4	19.2	7.1	8.9	0.9	5.1	4.2
A. ehrenbergiana	85%	17.3	9.6	19.8	31.4	17.3	22.4	17.3	17.7	20.6
	75%	23.4	44.9*	54.7*	43.4*	50.4*	62.6**	26*	18.8	35.7*
	50%	17.3	20.3	0.9	25.3	25.4	18.6	24.1	7.6	3.9
	25%	11.5	16.7	4.3	12.7	11.1	18.7	13.7	19.4	2.2
A. gerrardii	85%	26.3	16.6	0.9	20.4	22.3	28.2	19.3	11.4	7.9
	75%	13.2	50.2*	66.3**	37.2	38.5*	48.4*	22	27.6	32.1*
	50%	12.8	7.6	14.1	18.7	25.2	13.8	4.4	3.2	3.2
	25%	0.9	0.9	8	5	7.7	6.6	0.9	0.8	0.7
LSD P ≤ 0.05		Мусе	elium 13.24			Vesicle 11.4	6	Ar	buscular 9.	65

Table 1. Interactions among species, AMF and Field Capasity on roots Colonization Intensity %

The intensity of infection in individual tree species with mycelium along with coiled hyphae, vesicles, and Arbuscular was estimated as poor, moderate and abundant in each case. Infection varied significantly ($P \le 0.05$) (Table 1) in each tree species under water deficit levels Table 1. Intensity of infection with mycelium, the maximum infection as poor, moderate and abundant types was recorded with *A. gerrardii* (66.3%) at 75% FC, followed by *A. ehrenbergiana* (54.7%) at the same FC level and the minimum was recorded with both of *A. tortilis* and *A. gerrardii* (0.9%) at 25% FC.

Intensity of infection with vesicles, the highest percentage was found with A. ehrenbergiana (62.6%, 50.4%) at 75%FC, followed by both of A. gerrardii and A. tortilis (48.4%, 43.8%) amended with 75% FC respectively, while A. gerrarddi showed minimum intensity of infection. In contrast density percentages of infection by Arbuscular were very weak, highest percentage of abundant type was recorded with A. ehrenbergiana subjected to 75% FC (35.7%) and lowest density percentage found with A. gerrardii at 25% water deficit (0.7%). The mycorrhizal colonization for the selected acacia species under water deficit levels. Clearly mycorrhization decreased with the increase in FC our results are consistent with previous studies [4,19] and it is not so far from Ahmed et al., [20]. Severity of the drought inhibit AMF performance but alleviated the negative effects of drought stress on the associated plant [15]. Certainly infection intensity percentage revealed the highest AMF colonization ratio, density varied significantly and independent variation was recorded in native AMF colonized numerous acacia species [18].

3.1.1. Spore Population Intensity

Spore population varied from 28 - 180/100 g in dry soils irrespective of acacia species variation depending on water regime. The highest spore population was recorded with *A. gerrardii* under 75% FC (180) followed by *A. tortilis* at 85% FC (175) and the minimum spores occurred at most of acacia amended with 25% FC. Undoubtedly AMF spores survive under water stressed condition. Our findings are consistent with Sarkar *et al.*, [21] who found *Glomus sp.*, *G. mosseae*, *G. fasciculatum*

and *G. aggregatum* in water stressed soil conditions and not so far from [20] AMF spores were tolerated severe drought conditions.

3.2. Growth Parameters

3.2.1. Effect of Water Stress on the Plant Height and Number of Leaves

Irrespective of Acacia species exposure of non-AMF inoculated plants to water stress resulted in a significant inhibition of growth as measured by morphological parameters at both plant heights after 2, 4 months and number of leaves / plant after 5 months. AMF significantly alleviated water deficit on plant height after 5 months ANOVA, (Figure 2a) illustrated plant height significantly (P \ge 0.05) higher at 75% FC and lower height observed at 50 % and 25% FC compared to uninoculated after five months, Among Acacia trees and water deficit levels A. eherenbergiana showed better height (14.3 cm) subjected to 75% FC while the shorter height occurred at A. tortilis (3 cm) at 25% after 3 months from sowing date (Figure 2 b). Water stress and AMF had no significant differences between interactions of trees.

Table 2 demonstrates inoculation significantly ($P \ge 0.05$) increased number of leaves during plant growth; A. tortilis was recorded maximum leaves after 2 and 4 months (12, 23 leaves / plant) respectively amended with 75% FC and the minimum was observed with A. ehrenbergiana without AMF under 50% FC. Among species and water deficit levels; A. gerrardii registered more leaves number subjected to 75% FC. Increasing of water stress at 50% and 25% without treated positively decreased trees leaves number during severe water deficit time. Plant seedlings normal watering for one month let it establish well hence, AMF was added with regulated water deficit treatments. AMF needs some time to colonize, adapt and infect host plants as a results of statistically showed had no significant effect early months. Once root infected clearly shown in dual interaction after 3, 5 months comparison to non- inoculated similarly of Ndiaye et al [22] and Ahmed et al [20] mentioned that the AMF positively increased A. senegal, A. seval heights.

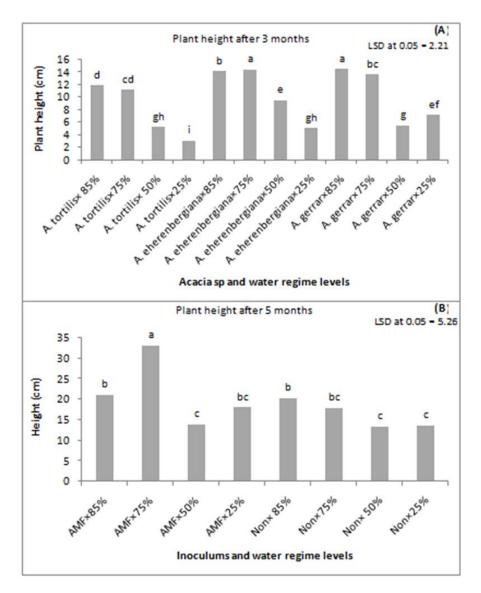


Figure 2. a and b: (a) Dual interaction among trees speices and water deficit levels on plant height after 3 months; (b) Dual interaction among inoculums and water deficit levels on plant height after 5 months

A again amaging			
Acacia species	Inoculums×FC%	Plant leaves after 2 months	Plant leaves after 4 months
A. tortilis	AMF×85%	6 defg	9 defg
A. tortilis	AMF×75%	12.3 a	23 a
A. tortilis	AMF×50%	7 bcde	11.3 defg
A. tortilis	AMF×25%	6 defg	11.3 def
A. tortilis	Non×85%	6.6 bcdef	10 defg
A. tortilis	Non ×75%	5.3 efg	8 fghij
A. tortilis	Non ×50%	6 defg	11.3 def
A. tortilis	Non ×25%	6.6 bcdef	12.3 cde
A. ehrenbergiana	AMF×85%	7 bcde	12.3 cde
A. ehrenbergiana	AMF×75%	9.3 b	17.3 b
A. ehrenbergiana	AMF×50%	9 bc	12.7 cd
A. ehrenbergiana	AMF×25%	6.7 bcdef	7.7 fghij
A. ehrenbergiana	Non×85%	4.7 efg	8.3efghi
A. ehrenbergiana	Non ×75%	5.3 efg	7 ghij
A. ehrenbergiana	Non ×50%	4.7 efg	4 j
A. ehrenbergiana	Non ×25%	5 efg	8 fghij
A. gerrardii	AMF×85%	6 defg	11defg
A. gerrardii	AMF×75%	8.7 bcd	15.7 bc
A. gerrardii	AMF×50%	3.7 g	4.3 ij
A. gerrardii	AMF×25%	6.3 cdefg	8.7 defgh
A. gerrardii	Non×85%	6 defg	9.3 defg
A. gerrardii	Non ×75%	4 fg	4.7 hij
A. gerrardii	Non ×50%	6 defg	7ghij
A. gerrardii	Non ×25%	3.7 g	4.3 ij
LSD at 0.05		2.9	4.3

Mechanically plant in establish stage absorbing available nutrients from soil to build photosynthesis at leaves to growth increase. Exactly, positive shown at the followed month. Our results indicated a positive role of AMF inoculation to improve height, leaf number subjected to the four water deficit particularly, and non severe first two water deficits. This improvement of plant growth can be explained by the ability of AMF to help host plants absorb more water and nutrients from the soil by developing extra radical hyphae [23]. In the same line, of the Li *et al* [13] findings. The decline in cell growth leads to a reduction in organ size; hence, the first observable effect of water shortage on the plant can be seen in the limited size of leaves or plant height [24]. Due to nutrients consumption and reflected of increasing severe water deficit, trees leaves statistically had no significant effect after 20 weeks.

3.1.2. Effect of Water Stress on the RGR

Subjecting plants species to drought stress significantly (P \geq 0.05) increased trees RGR; *A. gerrardii* and *A. tortilis* amended with 75% FC recorded greater growth 32% and 31% respectively, and decreased at 50% and 25% FC; *A. ehrenbergiana* recorded minimum RGR (18%), overall growth rate observed greater at AMF-treated trees compared to uninoculated (Figure 3 a). Among inoculated AMF trees and without AMF showed passively significant differences (P \geq 0.05) trees subjected to 75%FC registered maximum RGR (34%) compared to AMF untreated amended with 25% FC (17%) (Figure 3b). ANOVA, illustrated had no significant differences in interaction between inoculums, FC% and acacia species.

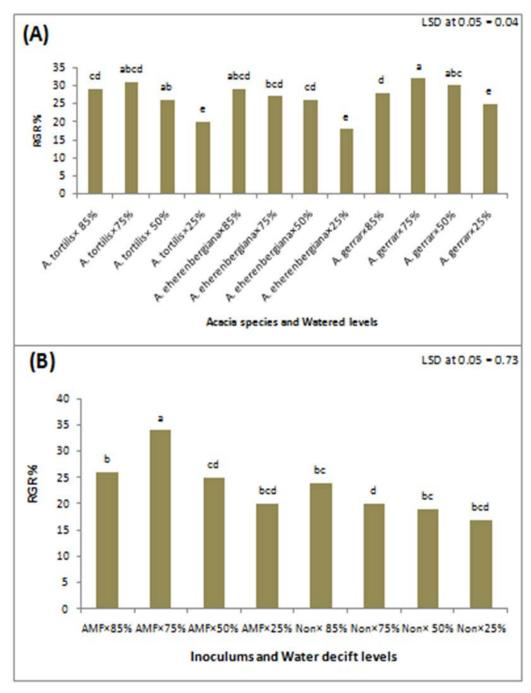


Figure 3. a and b: (a) Dual interaction among species and water deficit levels on RGR %; (b) Dual interaction among Inoculums and water deficit levels on RGR %

AMF inoculation particularly young seedlings had positive effects on plant growth performance [25] and contributed to the increase in the trees average RGR [26] it is not so far from Pavithra and Yapa [27] RGR was significantly increased with increased amount of water and decreased by reduced of water.

3.1.3. Effect of Water Stress on Shoot and Root Fresh Weight

Both shoot and root fresh weights were significantly $(P \ge 0.05)$ improved by the presence of the mycorrhizal fungi particularly at mediated levels of water stress (75% FC). The shoot and root fresh weight of the mycorrhizal plants was (89%, 53%) and (78%, 62%) greater than the non-mycorrhizal trees amended with 75% FC at A. gerrardii and A. tortilis respectively. While the poorer shoot and roots vegetables amended with uninoculated A. ehrenbergiana and inoculated A. tortilis (13%), (6%) appropriately. The beneficial effect of the mycorrhizal was also observed in the absence of drought stress at 50% and 25% FC compared to uninoculated. (Table 3). Shoots dry weight indeed significantly was increased as explained in ANOVA (Table 3) A. gerrardii AMF - treated subjected to 85% and 75% FC maximum values (34%), (33%) respectively, while A. ehrenbergiana without AMF amended with 50% FC showed minimum value (5%). AMF inoculation did not have statistically interaction significant effect on Roots dry weight.

Regarding the shoots and RGR parameters the obtained results could be attributed to the fact that mycorrhizae symbiosis resulted in higher root distribution of the inoculated plants than in uninoculated [31]. This association may circumvent water regime either by increasing the absorption of water and delivery [28]. Fungal hyphae exists on the seedlings' roots rhizoshere increase water and nutrient uptake, and this is directly reflected in an increase of shoot and root fresh and dry weights [29,30] and regulation of tolerance mechanisms, improving growth and yield under unstressed and stressed regimes [32]. AMF-treated young trees showed high shoot and root fresh weights. Untreated control trees subjected to severe water deficit showed the lowest shoot and root fresh and dry weights [20].

3.1.4. Effect of Water Stress on the Shoot and Root Dry Weights

Table 3 illustrated that AMF-treated trees showed the maximum average of shoot and root dry weight, whereas non-treated had lower shoot and root dry weight in all water deficit. Inoculated trees with highest fresh shoots and roots were recorded maximum shoots and root dry weight of *A. gerrerdii* subjected to 85% and 75% FC and *A. tortilis* amended with 75% (34 %, 33%, 22%) respectively compared to untreated (Table 3). ANOVA, explained had no significant effect on root dry weight.

Considering the effect of water stress on reduction in a dry matter of plants, water scarcity decreases nutrients uptake, transfer, and consumption at each growth step leading to lower carbon storage and dry matter [35]. Inoculation with Arbuscular Mycorrhizae fungi had a significant effect on the increase in vegetative indicators of the plant under water deficit conditions. In this case, the dry weight of shoot and root were seen in inoculation process of trees AMF -treated while the lowest number of these traits was obtained for non-mycorrhizal treatments. Obtained results it is not so far from the findings of Sensoy *et al.* [33].

Species \times FC%	Inoculums	Shoots Fresh Wt. %	Roots Fresh Wt.	Shoots Dry Wt.	Roots Dry Wt.
A.tortilis×85%	AMF	18 d	10 fgh	9 defg	25 a
A.tortilis×75%	AMF	78 a	62 a	22 b	19 ab
A.tortilis×50%	AMF	22 cd	7 h	8 efg	4 d
A.tortilis×25%	AMF	23 cd	6 h	8 efg	1d
A.tortilis×85%	Non	26 bcd	9 gh	11cdefg	5 c d
A.tortilis×75%	Non	24 cd	12 efgh	9 defg	6 b c d
A.tortilis×50%	Non	18 cd	10 fgh	8 efg	4 d
A.tortilis×25%	Non	22 cd	9 fgh	7 fg	2 d
A.ehrenbergiana×85%	AMF	42 bc	28 bc	17 bcdef	11 bcd
A.ehrenbergiana×75%	AMF	32 bcd	24 bcdef	18bcdefg	7 bcd
A.ehrenbergiana×50%	AMF	36 bcd	15cdefgh	17 bcde	7 bcd
A.ehrenbergiana×25%	AMF	34 bcd	15cdefgh	18 bcd	7 bcd
A.ehrenbergiana×85%	Non	28 bcd	15cdefgh	12bcdefg	6 d
A.ehrenbergiana×75%	Non	20 cd	22bcdefg	11 cdefg	8 bcd
A.ehrenbergiana×50%	Non	13 d	13defgh	5 g	7 bcd
A.ehrenbergiana×25%	Non	22 cd	22bcdefg	11cdefg	9 bcd
A.gerrerdii ×85%	AMF	83 a	32 b	34 a	13 abcd
A.gerrerdii ×75%	AMF	88 a	53a	33 a	19 abc
A.gerrerdii ×50%	AMF	48 b	7 h	20 bc	3 d
A.gerrerdii ×25%	AMF	13 d	26 bcd	8 efg	13 abcd
A.gerrerdii ×85%	Non	37 bcd	25 bcde	13bcdefg	13 abcd
A.gerrerdii ×75%	Non	23 cd	16cdefgh	10 defg	8 bcd
A.gerrerdii ×50%	Non	30 bcd	23bcdef	11cdefg	11bcd
A.gerrerdii ×25%	Non	23 cd	11efgh	10 defg	7 bcd
LSD at 0.05		0.23	0.13	0.07	0.13

Table 3. Interactions among species, inoculums and Field Capasity on Shoots and roots fresh weight and Shoots and Roots dry weight

4. Conclusion

The Current paper is concluded that AMF infection enhance Acacia growth under water stress. AMF inoculation amended with 75 % of Field Capacity alleviated water deficit and highest values of *Acacia tortilis*, *Acacia ehrenbergiana*, and *Acacia gerrardii*. Spore population varied widely and independently influenced by FC increasing particularly, at 25% FC. Irrespective of Acacia species mycorrhizal fungi significantly enhanced the trees growth at 75% FC.

References

- Gomiero, T. "Soil degradation, land scarcity and food security: Reviewing a complex challenge". *Sustainability*, 8(3), 281, 2016.
- [2] Lee, E. H., Lee, B. E., & Kim, J. G. "Effects of water levels and soil nutrients on the growth of *Iris laevigata* seedlings". *Journal of Ecology and Environment*, 42(1), 1-7, 2018.
- [3] Plett, D. C., Ranathunge, K., Melino, V. J., Kuya, N., Uga, Y., & Kronzucker, H. J. "The intersection of nitrogen nutrition and water use in plants: new paths toward improved crop productivity". *Journal of experimental botany*, 71(15), 4452-4468, 2020.
- [4] Fakhech, A., Manaut, N., Ouahmane, L., & Hafidi, M. "Contributions of indigenous arbuscular mycorrhizal fungi to growth of retama monosperma and acacia gummifera under water stress (case study: essaouira sand dunes forest) ". *Journal of Sustainable Forestry*, 38(7), 686-696. 2019.
- [5] Zhu, X., Song, F., Liu, S., & Liu, F. "Role of arbuscular mycorrhiza in alleviating salinity stress in wheat (Triticum aestivum L.) Grown under ambient and elevated CO 2". *Journal* of Agronomy and Crop Science, 202(6), 486-496, 2016.
- [6] Seleiman, M. F., Al-Suhaibani, N., Ali, N., Akmal, M., Alotaibi, M., Refay, Y., & Battaglia, M. L. (2021). "Drought stress impacts on plants and different approaches to alleviate its adverse effects". *Plants*, 10(2), 259, 2016.
- [7] Jibo, A. U., & Barker, M. G. "Effects of water deficit on growth, biomass allocation and photosynthesis of A. Senegal seedlings from Nguru and Gujba provinces of Yobe state, north eastern Nigeria". Journal of Applied Sciences and Environmental Management, 23(12), 2221-2229, 2019.
- [8] Thakur, J., & Shinde, B. "Effect of water stress and AM fungi on the growth performance of pea". *International Journal of Applied Biology*, 4(1), 36-43, 2020.
- [9] Medyouni, I., Zouaoui, R., Rubio, E., Serino, S., Ahmed, H. B., & Bertin, N. (2021). "Effects of water deficit on leaves and fruit quality during the development period in tomato plant". *Food Science & Nutrition*, 9(4), 1949-1960.
- [10] Osakabe, Y., Osakabe, K., Shinozaki, K., & Tran, L.-S. P.. "Response of plants to water stress". *Frontiers in Plant Science*, 5, 86, 1-8, 2014.
- [11] Smeenk, J., & Ianson, D. (2010). "Mycorrhizae in the Alaska landscape". University of Alaska Fairbanks Cooperative Extension Service and United States Department of Agriculture, Alaska, USA:1-8.
- [12] Abd El-Fattah, D. A., Maze, M., Ali, B. A., & Awed, N. M. "Role of mycorrhizae in enhancing the economic revenue of water and phosphorus use efficiency in sweet corn (*Zea mays L. var.* saccharata) plants". *Journal of the Saudi Society of Agricultural Sciences*. 2022.
- [13] Li, J., Meng, B., Chai, H., Yang, X., Song, W., Li, S., & Sun, W. "Arbuscular mycorrhizal fungi alleviate drought stress in C3 (*Leymus chinensis*) and C4 (*Hemarthria altissima*) grasses via altering antioxidant enzyme activities and photosynthesis". *Frontiers in Plant Science*, 10, 499, 2019.
- [14] Rapparini, F., & Peñuelas, J. "Mycorrhizal fungi to alleviate drought stress on plant growth". In Use of microbes for the alleviation of soil stresses, Vol. 1, 21-42, 2014.
- [15] Ye, Q., Wang, H., & Li, H. "Arbuscular Mycorrhizal Fungi Improve Growth, Photosynthetic Activity, and Chlorophyll Fluorescence of Vitis vinifera L. cv. Ecolly under Drought Stress". *Agronomy*, 12(7), 1563, 2022.

- [16] Hoffmann, B., Varga, B., Nagy, E., Hoffmann, S., Darkó, É., Tajti, J., & Janda, T. "Effects of Nitrogen and Water Deficiency on Agronomic Properties, Root Characteristics and Expression of Related Genes in Soybean". *Agronomy*, 11(7), 1329, 2021.
- [17] Hazzoumi, Z., Moustakime, Y., Hassan Elharchli, E., & Joutei, K. A. "Effect of arbuscular mycorrhizal fungi (AMF) and water stress on growth, phenolic compounds, glandular hairs, and yield of essential oil in basil (Ocimum gratissimum L) ". Chemical and Biological Technologies in Agriculture, 2(1), 10, 2015.
- [18] Suliman, K. L., Barakah, F. N., & Assaeed, A. M. "Structural colonization of arbuscular mycorrhizal fungi in three acacia species of different sizes in Riyadh, Saudi Arabia". *International Journal of Biosciences*, 10, 308-318, 2017.
- [19] Jadrane, I., Dounas, H., Kouisni, L., Aziz, F., & Ouahmane, L. "Inoculation with selected indigenous mycorrhizal complex improves Ceratonia siliqua's growth and response to drought stress". *Saudi Journal of Biological Sciences*, 28(1), 825-832, 2021.
- [20] Ahmed, A., Abdelmalik, A., Alsharani, T., Al-Qarawi, B. A. Q., & Aref, I. "Response of growth and drought tolerance of *Acacia seyal* Del. Seedlings to arbuscular mycorrhizal fungi". *Plant, Soil and Environment*, 66(6), 264-271, 2020.
- [21] Sarkar, J., Ray, A., Chakraborty, B., & Chakraborty, U. "Anti oxidative changes in Citrus reticulata L. induced by drought stress and its effect on root colonization by arbuscular mycorrhizal fungi". *Eur. J. Biol. Res*, 6, 1-13, 2016.
- [22] Ndiaye, M., Cavalli, E., Manga, A. G. B., and Diop, T. A. "Improved Acacia senegal growth after inoculation with arbuscular mycorrhizal fungi under water deficiency conditions". *Int. J. Agric. Biol.*, 2, 271-274, 2011.
- [23] Chen W.L., Koide R.T., Adams T.S., DeForest J.L., Cheng L., Eissenstat D.M. "Root morphology and mycorrhizal symbioses" (2016).
- [24] Aslanpour, M., Baneh, H. D., Tehranifar, A., & Shoor, M. "Effect of water stress on growth traits of roots and shoots (fresh and dry weights, and amount of water) of the white seedless grape". *International Transaction Journal of Engineering, Management,* & Applied Sciences & Technologies, 10(2), 169-18, 2019.
- [25] Shao Y.D., Zhang D.J., Hu X.C., Wu Q.S., Jiang C.J., Xia T.J., Gao X.B., Kuča K. "Mycorrhiza-induced changes in root growth and nutrient absorption of tea plants". Plant, Soil and Environment, 64: 283-289, 2018.
- [26] Wei, B., Zhong, L., Liu, J., Zheng, F., Jin, Y., Xie, Y. & Yu, M. "Differences in Density Dependence among Tree Mycorrhizal Types Affect Tree Species Diversity and Relative Growth Rates". Plants, 11(18), 2340, 2022.
- [27] Pavithra D., Yapa N. "Arbuscular mycorrhizal fungi inoculation enhances drought stress tolerance of plants". Ground Water for Sustainable Development, 7: 490-494, 2018
- [28] Badr, M.A., El-Tohamy, W.A., Abou-Hussein, S.D., Gruda, N.S., "Deficit irrigation and arbuscular mycorrhiza as a water-saving strategy for eggplant production". *Horticulturae* 6, 45.
- [29] Plett J.M., Kemppainen M., Kale S.D., Kohler A., Legué V., Brun A., Tyler B.M., Pardo A.G., Martin F. "A secreted effector protein of Laccaria bicolor is required for symbiosis development". *Current Biology*, 21: 1197-1203, 2011.
- [30] Khaliq, A., Perveen, S., Alamer, K. H., Zia Ul Haq, M., Rafique, Z., Alsudays, I. M., & Attia, H. "Arbuscular Mycorrhizal Fungi Symbiosis to Enhance Plant–Soil Interaction". *Sustainability*, 14(13), 7840, 2022.
- [31] Wang, J., Zhou, Y., Lin, W., Li, M., Wang, M., Wang, Z., Kuang, Y., Tian, P., "Effect of an Epichloë endophyte on adaptability to water stress in Festuca sinensis". *Fungal Ecol.* 30, 39-47, 2017.
- [32] Begum, N.,Qin, C., Ahanger, M. A., Raza, S., Khan, M. I., Ashraf, M., & Zhang, L. "Role of arbuscular mycorrhizal fungi in plant growth regulation: implications in abiotic stress tolerance". *Frontiers in plant science*, 10, 1068, 2019.
- [33] Sensoy, S., Demir, S., Turkmen, O., Erdinc, C., Burak, C. and Savur, O. "Responses of some different pepper (Capsicum annum L.) genotypes to inoculation with two different arbuscular mycorrhizal fungi". *Scientia Horticulturae*, 113: 92-95, 2007.
- [34] Hunt, R., and Cornelissen, J. H. C. "Components of relative growth rate and their interrelations in 59 temperate plant species". *The New Phytologist*, 135(3), 395-417, 1997.
- [35] Hu, Y. and Schmidhalter, U. "Drought and salinity: A comparison of their effects on mineral nutrition of plants". *Plant Nutrition*. 168: 541-549. 2005.

[36] Oukaltouma, K., El Moukhtari, A., Lahrizi, Y., Mouradi, M., Farissi, M., Willems, A., & Ghoulam, C. "Phosphorus deficiency enhances water deficit impact on some morphological and physiological traits in four faba bean (Vicia faba L.) varieties". Italian Journal of Agronomy, 16(1). 2021.



 \bigcirc The Author(s) 2023. This article is an open access article distributed under the terms and conditions of the Creative Commons Attribution (CC BY) license (http://creativecommons.org/licenses/by/4.0/).